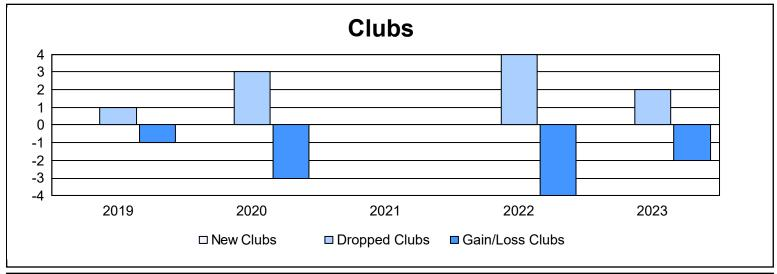
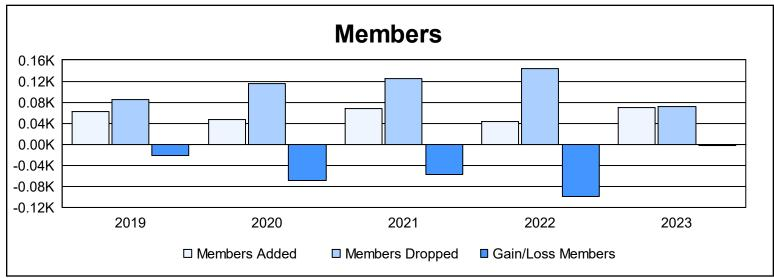
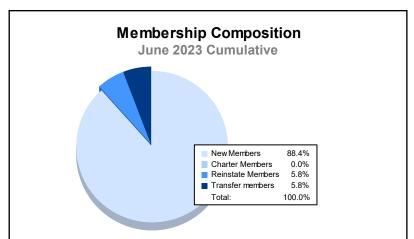
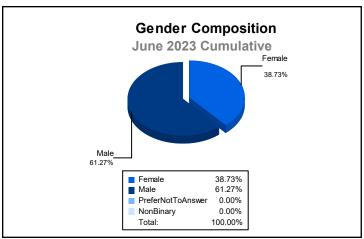
District 7 N As of June 2023 Cumulative

Year	New Clubs	Dropped Clubs	Gain/ Loss Clubs	New Members	Charter Members	Reinstate Members	Transfer Members	Total Member Added	Total Members Dropped	Gain/ Loss Members
2018-2019	0	1	-1	57	0	3	3	63	84	-21
2019-2020	0	3	-3	40	1	4	1	46	115	-69
2020-2021	0	0	0	28	3	31	5	67	124	-57
2021-2022	0	4	-4	40	2	1	0	43	143	-100
2022-2023	0	2	-2	61	0	4	4	69	71	-2
Average	0	2	-2	45	1	9	3	58	107	-50









MBR0065 Page 2 of 2 3/6/2024 2:30:32PM